

ABOUT GALE PACIFIC

Designed for, and tested in, the harshest environments on earth, only GALE Pacific's innovative, sustainable fabrics are the longest lasting in the industry, protecting people, food, water, and property for over 70 years.





GALE Pacific Commercial® brand products include knitted, coated, and advanced polymer fabrics used in a growing number of applications across the agricultural, horticultural, aquacultural, construction, mining, packaging, and advertising industries.

BRAND

VALUES

Protection

Durability

Design

Sustainability

PRODUCT CATEGORIES

- Architectural Shade Fabric
- Horticultural Knitted Fabric
- Commercial Netting
- Agricultural Shade and Protection
- All-Weather Advertising Banners
- Coated Polyfabrics
- Food-Grade Coated Non-Wovens





The Company's consumer brand, Coolaroo®, includes outdoor roller shades, shade sails, shade and garden fabrics, shade structures, and pet products. Products can be found at market-leading major retailers, both in-store and online, around the world. Only Coolaroo® fabrics are made for sun safety, innovated for cool comfort, and breathable by design to inspire more time outdoors.

PRODUCT CATEGORIES

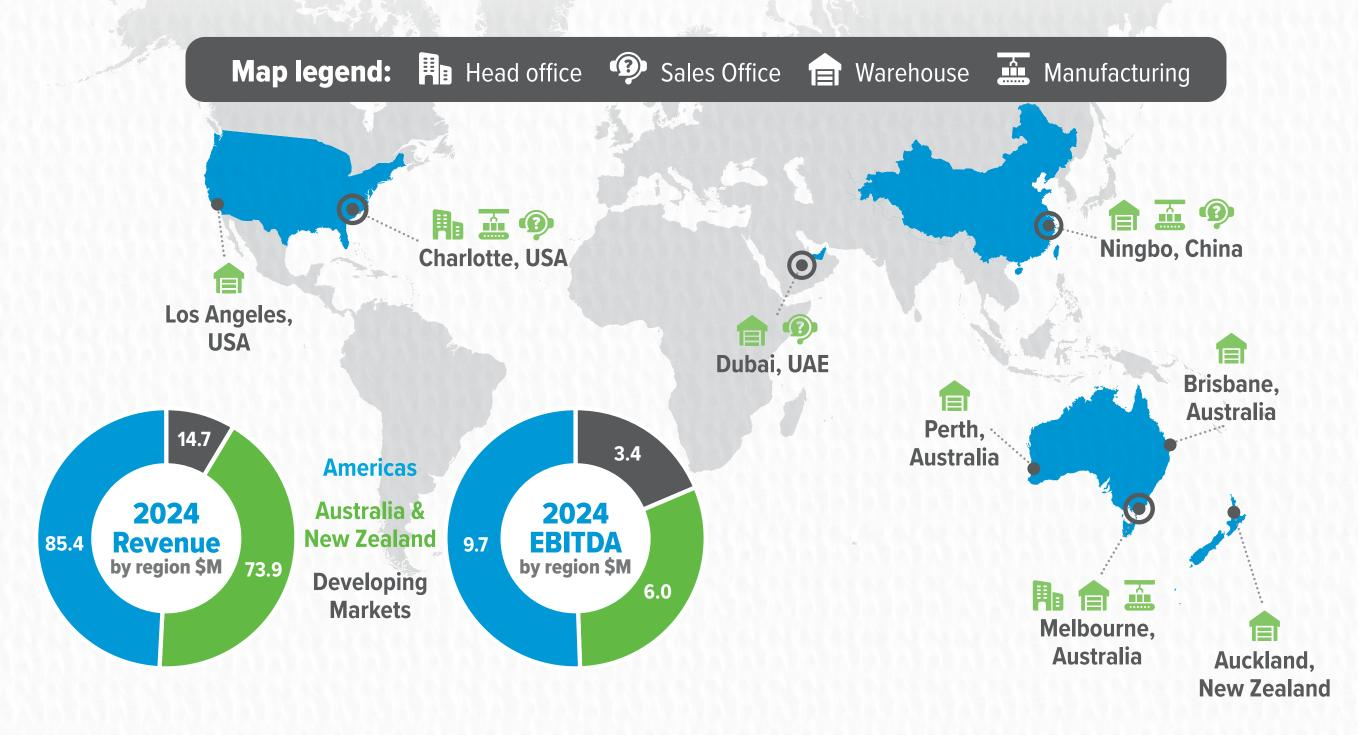
- Roller Shades
- Shade Sails
- Shade Fabric
- Pergolas and Gazebos
- Umbrellas
- Grow and Utility Bags
- Pet Beds

BRAND VALUES

- Sun Safety
- Comfort
- Design
- Sustainability



BUSINESS OVERVIEW





RESULTS OVERVIEW

MACRO BACKDROP | RESULT DRIVERS



Adverse weather reduced demand in key markets



Supply chain disruptions and ERP investment strained profitability



Cost of living pressures continue to impact consumer spending



Retail partner sell-through issues reduced revenue



Increased cost of goods and inflation



2024 RESULTS AT A GLANCE

\$174_M REVENUE

PCP: \$187.6m

\$14.2_M EBITDA

PCP: \$20.7m

\$26.7_M
NET CASH FROM OPERATIONS

PCP: \$8.4m

\$2.4_M

PCP: \$8.9m

\$0.7M

NET DEBT

PCP: \$15.5m

(0.12)c EARNINGS PER SHARE

PCP: 1.34c

O.Oc TOTAL DIVIDEND

PCP: 1.0c

RESULTS FOR FY24

Revenue of \$174 million was down \$13.6 million or 7% compared to FY23.

EBITDA was \$14.2 million, down \$6.5 million or 31% compared to FY23.

Operating expenses increased by \$6.5 million compared to FY23, including an additional \$5.0 million from the transition to new ERP platform.

\$ million	FY24	FY23	Change % vs FY23
Revenue	174.0	187.6	(7)
EBITDA	14.2	20.7	(31)
EBIT	2.4	8.9	(73)
Profit before tax	(1.4)	5.3	(126)
Net profit after tax	(0.3)	3.7	(109)
Basic EPS (cents)	(0.12)c	1.34c	4747474
Final Dividend (cents per share)	Nil	Nil	
Special final dividend (cents per share)	Nil	Nil	
Total dividends (cents per share)	Nil	1.0	
Net cash from operating activities	26.7	8.4	218
Net cash (debt)	(0.7)	(15.5)	95

All financial data in this report is recorded in Australian dollars (AU\$)

RESULTS FOR FY24

Net cash from operating activities during FY24 was up from \$8.4 million in FY23. This increase was driven primarily by improved working capital management.

Net debt reduced from \$15.5 million in FY23, reflecting strong cash flow, a more efficient facility structure with HSBC, disciplined cash management, and effective working capital reductions, even with ongoing ERP investments.

Net Cash from Operating Activities

\$26.7 million


FY23: 8.4m

Net Debt

\$0.7 million

FY23: 15.5m

REGIONAL ONES.



AMERICAS

- Revenue FY24: \$85.4 million, a 7% decline vs FY23
- 20% EBITDA decline due to lower revenues and one-off costs from ERP implementation
- Lowe's national launch of Roller Shades with HeatShield®
- Introduced Coolaroo® Pet Bed with HeatShield® to 1,400 Walmart locations
- Latin America +81% revenue growth across retail and commercial customers
- Grew largest commercial fabrics distributor by 30%
- Transitioned to outsourced custom blind production with reduced cost and increased capacity

\$ million	FY24	FY23	% vs FY23
Revenue	85.4	91.9	(7)
EBITDA	9.7	12.2	(20)



AUSTRALIA/NEW ZEALAND

- Revenue FY24: \$73.9 million, a 10% decline vs FY23
- 42% EBITDA decline due to lower revenue and one-off costs from ERP implementation
- Adverse weather conditions reduced consumer demand
- Margin improvements through range management in umbrellas
- 11% inventory reduction from improved forecasting
- Secured expanded usage of Ecobanner® with Australia's largest print consumables distributor
- Successfully trialled recycled content tarps for the grain industry

\$ million	FY24	FY23	% vs FY23
Revenue	73.9	82.2	(10)
EBITDA	6.0	10.4	(42)



DEVELOPING MARKETS

- Revenue FY24: 14.7 million, a 10% increase vs FY23
- 12% EBITDA decline due to one-off costs from ERP implementation
- 38% revenue growth in the Middle East
- Revenue in Spain up 20% and 29% in Italy
- 50% revenue decline Japan due to macroeconomic challenges
- Successful HeatShield® trials in Dubai
- Achieved all-time low debtor days and reduced longdated balances

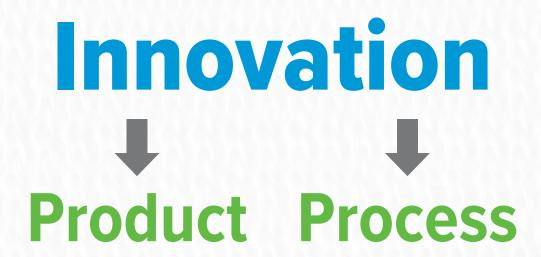
\$ million	FY24	FY23	% vs FY23
Revenue	14.7	13.4	10
EBITDA	3.4	3.9	(12)

COMPANY STRATEGY

COMPANY STRATEGY

GALE Pacific is focused on developing meaningful innovation that improves the lives of our customers and consumers, alongside our ongoing commitment to providing a sustainable product solution.

Our strategy is anchored on two core principles:





FY25 STRATEGY FOCUS AREAS

Sustain Market
Leadership Position
in Australia/
New Zealand

Optimise Global Operating Footprint



Drive
Profitable
Growth in the
Americas

Invest to Grow in Developing Markets

DRIVE PROFITABLE GROWTH IN THE AMERICAS



Extend Omni-Channel Retail Presence & Consumer Reach

HeatShield® expansion through new applications across retailers; DIY entry into new customers & categories

Extend retail & commercial presence deeper into Latin America

Launch new global company websites to connect directly with consumers & end-users; create DTC channel



Expand Commercial Segment

Leverage HeatShield® in leading commercial fabrics

Penetrate agriculture market with coated and horticulture fabrics

Leverage Australian market insights to replicate in the U.S.



Innovate to **Diversify & Expand**

Consumer-led innovation resulting in new fabrics to enter new categories

Professional design & consumerinsight-based benefits validated at retailer showcases to seed sell-in

Establish supply chain to service critical markets

SUSTAIN OUR MARKET LEADERSHIP POSITION IN AUSTRALIA AND NEW ZEALAND



Optimise Margin Performance

Rigorous category management to improve/ exit lower margin products

Drive efficiency across all operations

Lower cost of goods – both manufactured & sourced products



Expand Share in Commercial Segment

Drive new business with existing products

Increase contract coating volumes

Win share across grain fabric & Ecobanner®



Protect Our Leading Share at Bunnings

Expand share of new HeatShield® products across core categories

Leverage and build Coolaroo brand & innovation to drive consumer conversion

Maximise inventory availability to drive sell-through

INVEST TO GROW IN DEVELOPING MARKETS



Enter New Markets

Identify markets where our value proposition can win

Lead with meaningful & differentiated innovation

Leverage existing hub in Dubai to build from



Build Coolaroo Consumer Share in Existing Markets

Leverage capability, credibility, and differentiated innovation from US + ANZ markets

Penetrate e-commerce channels

Develop strategic distribution partnerships



Drive Growth in The Middle East

Win share through Saudi Arabia project conversion

Launch HeatShield® commercial fabrics & gain specification

Penetrate adjacent commercial categories across UAE

OPTIMISE GLOBAL OPERATING FOOTPRINT



Global Customer Contact Centre

Implement global "followthe-sun" operating model to service more customers

Leverage common CRM platform to improve customer intimacy

Leverage data to drive superior customer service



Manufacturing & Operational Excellence

Enhance production planning to maximise capacity efficiency

Benchmark manufactured items to ensure lowest possible cost

Implement quality improvement initatives to reduce waste



Future Operating Model

Define appropriate US distribution model to service growth

Develop consolidated China distribution hub to lower lead times

Secure new manufacturing partnerships to complement existing capability

FOUNDATIONAL ELEMENTS

Our strategy is driven by:

Safety First Financial Discipline Secure & Efficient Systems Developing Our People

GALE PACIFIC DIFFERENTIATORS



Category & market leading brands



High quality, innovative products



Customer partnerships



Consumer & commercial diversification



Sustainable product portfolio



Technical fabrics expertise



Vertically integrated manufacturing



Global distribution & supply chain



On-trend, outdoor environments



Sun safety awareness



OUTLOOK

- Market Conditions: Expect ongoing challenging trading conditions from cost of living pressures constraining consumer demand
- Operating Costs: A simplified and lower cost operating structure is being implemented in FY25
- FY25: The Company expects a return to profit in FY25 and will provide additional performance guidance at the Annual General Meeting



THANK YOU



145 Woodlands Drive Braeside, Victoria 3195, Australia Phone +613.9518.3333 GALEPacific.com

Disclaimer: Statements contained in this presentation, particularly those regarding possible or assumed future performance, estimated company earnings, potential growth of the company, industry growth or other trend projections are or may be forward looking statements. Such statements relate to future events and expectations and therefore involve unknown risks and uncertainties. Actual results may differ materially from those expressed or implied by these forward looking statements.