

CEO & MANAGING DIRECTOR'S ADDRESS

JOHN PAUL MARCANTONIO
CEO & MANAGING DIRECTOR



ABOUT GALE PACIFIC

ounded in Melbourne, Australia, in 1951, GALE Pacific is the market-leading manufacturer of technical fabrics used for consumer and commercial applications around worldwide. Today, GALE employs more than 550+ people based in Australia, China, the United States, Europe, and Asia, with products recognised around the world for their quality, durability, sustainability, and reliability.

GALE Pacific is on a mission to inspire life to thrive with textile innovations guided by four principles:

Design, Comfort, Protection, and Sustainability.





The Company's commercial products, marketed under the GALE Pacific Commercial® brand, include knitted, coated, and advanced polymer fabrics used in a growing number of applications across the agricultural, horticultural, aquacultural, architectural, construction, mining, and packaging industries.

PRODUCT CATEGORIES

- Architectural Shade Fabric
- Horticultural Knitted Fabric
- Commercial Netting
- Agricultural Shade and Protection
- All-Weather Advertising Banners
- Coated Polyfabrics
- □ Food-Grade Coated Non-Wovens





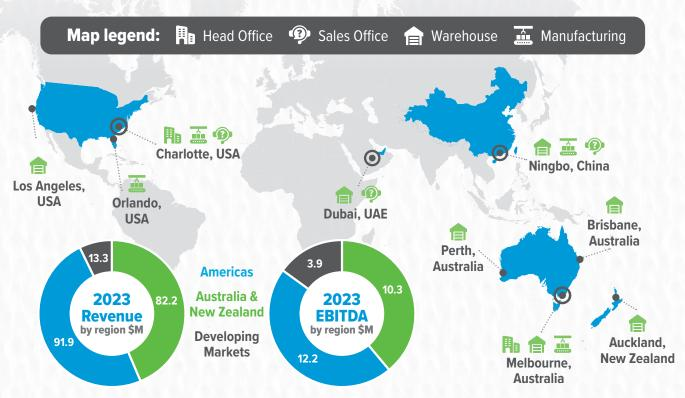
The Company's consumer products, marketed under the Coolaroo® brand, include outdoor roller shades, shade sails, shade and garden fabrics, shade structures, and pet products. They can be found at market-leading major retailers, both in-store and online, around the world.

PRODUCT CATEGORIES

- Roller Shades
- Shade Sails
- □ Shade Fabric
- Pergolas and Gazebos
- Umbrellas
- Grow and Utility Bags
- Pet Beds



BUSINESS OVERVIEW



DID YOU KNOW?

Since the start of FY19 GALE Pacific has...

processed over 50,000 tonnes of material. That is the same weight as:



222 Statues of Liberty



90 Airbus A380s



333 Blue Whales



The Sydney Harbour Bridge

& produced over 80 million metres or 262 million feet of fabric. That would:



Wrap around the globe 2 times



Span the width of Australia more than 20 times



Travel Charlotte to Melbourne more then 5 times



Ascend Mount Everest 9,000 times

COMPANY MILESTONES

1951

Harry and Barbara Gale establish Gale Scarves in Victoria, Australia. Barbara weaves products from home, while Harry sells them to local merchants.

1974

The Gales experimented with new materials and processes, eventually creating a fabric which doesn't fray or tear under tension – resulting in the invention of high density polyethylene shade fabric.

1982

The demand for shade fabric continues to grow, prompting entry into the U.S. market with the opening of the first GALE office in Orlando, Florida. GALE has been servicing major U.S. retailers and distributors ever since.

1996

GALE relocates
the head office,
assembly floor,
and warehouse to
Braeside, Melbourne.
The Coolaroo®
brand is born, and all
consumer products
are consolidated
under one brand.

2000

GALE Pacific lists on the Australian Securities Exchange (ASX: GAP). GALE acquires the coated fabrics business from VISY, enabling innovation such as Landmark grain covers and growth into new verticals. GALE Middle East established.

2005

GALE builds and opens it's wholly-owned, state of the art, purpose-built manufacturing facility for knitted products in Ningbo, China to serve our growing global customer base.

2018

Roller Shades expand in the U.S. and Australia making it GALE's largest category. Cancer Council Australia's 2020 endorsement of Coolaroo and GALE Pacific products reinforces the company's leadership role in sun protection.

2023

US HQ moves to Charlotte, North Carolina, a major US textile hub and home to some of our largest customers.

New textile innovations, HeatShield® and Ecobanner, launch.

GALE PACIFIC DIFFERENTIATORS



Category & market leading brands



High quality, innovative products



Customer partnerships



Consumer & commercial diversification



Sustainable product portfolio



Technical fabrics expertise



Vertically integrated manufacturing



Global distribution & supply chain



On-trend, outdoor environments



Sun safety awareness

MACRO BACKDROP | RESULT DRIVERS

Challenging trading conditions leading to demand headwinds in FY23 due to:



Historically aggressive interest rate hikes



Broad market inflation for consumers, end users



Consumers
shifting spend
from goods to
travel & services



Housing market challenged by affordability & availability



Poor weather across AUS & US in prime selling seasons



2023 RESULTS AT A GLANCE

\$187.6_M | \$20.7m **REVENUE EBITDA** PCP: \$205.5m PCP: \$22.9m **NET CASH FROM OPERATIONS** PCP: \$7.2m \$15.8_M **NET DEBT EBIT** PCP: \$13.0m PCP: \$5.5m 1.34c 1.0c TOTAL **EARNINGS PER SHARE DIVIDEND** PCP: 2.76c PCP: 2.0c

\$27.1 million

(\$80.4 million to \$53.3 million) November - June

Design phase completed

Dynamics 365 cloud ERP

Restructuring programs to deliver

\$5 million

in three year savings

Over \$4.7 million saved via operational excellence initiatives

Opened new US HQ in Charlotte, NC

Product lead-times reduced by **by 50%** globally

Launched





AMERICAS

- Revenue FY23: \$91.9 million, a 4% decline vs FY22
- 6% EBITDA decline due to lower volumes, manufacturing inefficiencies & warehousing costs
- Revenue up 25% & EBITDA up 3% vs pre-pandemic
- Inventory reduced by USD \$10.3 million or 45% from Nov to Jun
- New placements of key products and distribution of Coolaroo® products with HeatShield®
- Q4 best quarter for Commercial fabric sales up 11%
- Relocated HQ to Charlotte, NC; team now in place to deliver growth plan



	FY23	FY22	FY21	FY20	% vs FY22	% vs FY21	% vs FY20
Revenue	91.9	95.6	96.2	73.3	(4)	(4)	25
EBITDA	12.2	13.0	13.5	11.8	(6)	(10)	3

AUSTRALIA/NEW ZEALAND

- Revenue FY23: \$82.2 million, 12% decline vs FY22
- 10% EBITDA decline due to lower volumes & manufacturing inefficiencies
- Revenue up 27% and EBITDA nearly double pre-pandemic levels
- Inventory reduced \$14.3 million or 40% from November peak
- Secured placements at Bunning's; expanded e-commerce
- Horticultural growth orchard netting products
- Commercial trials for recyclable grain storage fabrics
- Ecobanner™ launched on Glebe Island billboard; market expansion underway
- Developing partnerships for sustainable food packaging innovation for the AUS market



	FY23	FY22	FY21	FY20	% vs FY22	% vs FY21	% vs FY20
Revenue	82.2	93.7	92.0	64.6	(12)	(11)	27
EBITDA	10.4	11.5	14.4	5.4	(10)	(28)	92

DEVELOPING MARKETS

- Revenue FY23: \$13.4 million, a 17% decline vs FY22
- **5% EBITDA** decline; price maintenance & cost control measures
- 20% revenue growth in Europe and Southeast Asia
- Reduced outstanding debtor balances by 34%
- Strict credit policies and operating measures in place
- Improved margins across commercial architectural shade to limit annual EBITDA decline
- Further development activities to expand usage across Europe and Asia in FY24



	FY23	FY22	FY21	FY20	% vs FY22	% vs FY21	% vs FY20
Revenue	13.4	16.2	17.0	18.4	(17)	(21)	(27)
EBITDA	3.9	4.1	4.9	4.8	(5)	(21)	(19)

COMPANY STRATEGY

COMPANY STRATEGY

To build GALE Pacific into a faster-growing, world-class global fabrics technology business



Product Innovation



Category Growth



Improved Operations



New Markets

GROWTH ACCELERATION PLAN

The Growth Acceleration Plan defines how we will grow our company over the coming years by focusing our efforts, investments and teams on growing our categories, markets, supply chain, capabilities and people.

CATEGORIES

Consumer and commercial technical fabrics and associated finished goods



Integrity | Respect Collaboration People Community Innovation

VISION

Build GALE Pacific into a fast-growing, world-class, global fabrics technology

business

MARKETS

Americas Australia & New Zealand **Developing Markets**



TEAM

A highperformance culture of great leaders and functional experts known for best-in-class results



GROWTH ACCELERATION PLAN

HOW WE GROW





Delivered with EDGE: Every Day Great Execution





CATEGORIES

Develop and launch breakthrough innovation in our core categories

Accelerate new & near-neighbour category entry

Accelerate penetration via leadership brand activation and communication

MARKETS

Drive category growth in retail & commercial in Australia & the U.S.

Rapidly expand distribution & availability in the U.S.

Extend our borders into Latin America & Southeast Asia; expand Canada, Middle East & Europe

PEOPLE

Develop our functional leadership capabilities throughout organisation

Embed our Attract, Engage, Develop organisational development model

Build & empower the team to double by becoming an employer of choice for top talent to grow their careers

CAPABILITIES

Simplify our business and ways of working for improved clarity, efficiency & execution

Build & implement the right global IT strategy, tools & team to enable our growth plans

Deepen our insights & innovation capabilities to accelerate our growth strategy

SUPPLY CHAIN

Leverage one Global GALE Supply Chain -Plan, Procure, Manufacture, Deliver, Distribute & Serve

Enhance utilisation, efficiency & flexibility across our global supply chain and operations

Expand productivity delivery & **attack** trapped cost of failure



GROWTH ACCELERATION PLAN CATEGORIES



Double protection technology makes fabrics up to 10°C cooler and leading to category GROWTH

ecobanner*

PVC-free printable banner fabric capable of 100% closed loop recycle & reuse solution




Digital and in-store awareness and trial campaigns led to record sell through and impressions

Develop & Launch
breakthrough
innovation in our core
categories

Accelerate new and near neighbour category entry

Accelerate penetration via leadership brand activation and communication







Breakthrough new umbrella program **launching at Bunnings** to drive overall category growth in FY24



Nationwide elevated pet beds with HeatShield™ launching in 2H FY24








ecobanner Apex

Core shade & pet expansion in LATAM; Market development in Europe

Drive Category Growth in retail & commercial in Australia & the U.S.

Rapidly Expand distribution & availability in the United State

Extend Our Borders into **Latin America & Southeast** Asia; expand Canada, Middle East & Europe



GROWTH ACCELERATION PLAN PEOPLE



New training & talent development tools launched in FY23; individualised development plans

Global engagement
well above benchmarks;
recognition & communication;
engagement teams launched
in AUS, US & China.

Executive functional and regional leadership reorganization complete; new, high caliber, capability and capacity Americas team in place to deliver growth aspirations for both the company and individuals.

Develop our functional leadership capabilities throughout organization

Embed our Attract, Engage, Develop organizational development model Build & empower the team to double by becoming an employer of choice for top talent to grow their careers







GROWTH ACCELERATION PLAN

CAPABILITIES

Reorganized, streamlined global and regional teams with clear operating processes and defined accountability for improved, more efficient outcomes



Dynamics 365

Completed design and soon to begin implementing new global ERP system to enable efficiency while increasing data transparency & security



Currently in-field with target consumers in the United States to unlock attitudes and usage insights for consumer sun protection for people, pets and assets to fuel product and technology development funnel.

Simplify our business and ways of working for improved clarity, efficiency, & execution Build & implement the right global IT strategy, tools & team to enable our growth plans

Deepen our insights & innovation capabilities to accelerate our growth strategy





GROWTH ACCELERATION PLAN

SUPPLY CHAIN

Reduced inventory by \$27.2 million or 34% and lowered product lead-times by 50% in FY23 because of improvements in process, people and capability


Restructuring programs launched in AUS & US; Custom roller shades; 3-year savings of +5 million

Over \$4.7 million saved in FY23 because of global processes focused on reducing cost of inefficiency coupled with operational excellence initiatives in sourcing, manufacturing, global logistics and quality.

Leverage one Global
GALE Supply Chain – Plan,
Procure, Manufacture,
Deliver, Distribute & Serve

Enhance utilisation, efficiency & flexibility across our global supply chain and operations

Expand productivity and deliverability, and attack trapped cost of failure



OUTLOOK

- First half trading conditions expected to remain challenging with continued demand headwinds
- Profit-enhancing & structural cost reducing measures actioned in Australia and the Americas exiting FY23 to benefit FY24
- Accelerated productivity and operating efficiency programs at our manufacturing facilities in China and Australia actioned
- Investing in growth, focusing on increasing distribution, product innovation, demand generation & expanding market reach in the US and Australia
- Key growth programs in the US & Australia secured for FY24
- Planning for full-year revenue and profit growth in FY24 with growth in the Americas in 2H offset by lower revenue, profit in 1H.

Disclaimer: Statements contained in this presentation, particularly those regarding possible or assumed future performance, estimated company earnings, potential growth of the company, industry growth or other trend projections are or may be forward looking statements. Such statements relate to future events and expectations and therefore involve unknown risks and uncertainties. Actual results may differ materially from those expressed or implied by these forward looking statements.